
Laboratory Furniture

ECI's modular design lab furniture allows a wide range of custom configurations. From island-style workstations with convenient storage bases to mobile units, this furniture fits beautifully into every lab. It is constructed with fine craftsmanship. Durable high-quality materials and rugged hardware ensure that it will stand up for years. A variety of wood grains and color combinations are available.





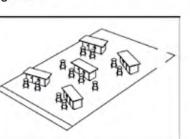
Storage Solutions

Function always follows form with ECI lab furniture. Die-cut foam storage inserts organize your equipment and assist in component inventory. Each drawer and door has its own key lock to provide added inventory control during and after class.

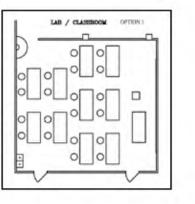
Complete Customer Service

Our experienced salespeople will help you with your purchasing needs by providing budgetary pricing and detailed specifications. They can provide a total turnkey operation including equipment, storage benches, and blueprint layouts of your new laboratory.

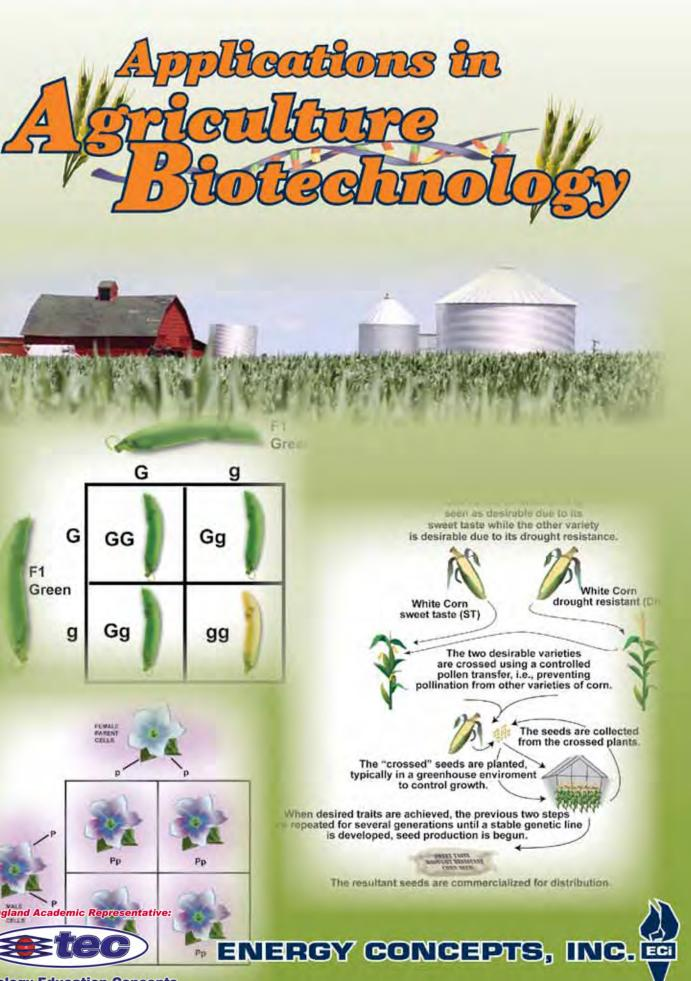
ECI also supports your purchase by providing instructor training and equipment orientation, initial inventory of equipment, and a tollfree telephone number for technical support from our competent engineers.

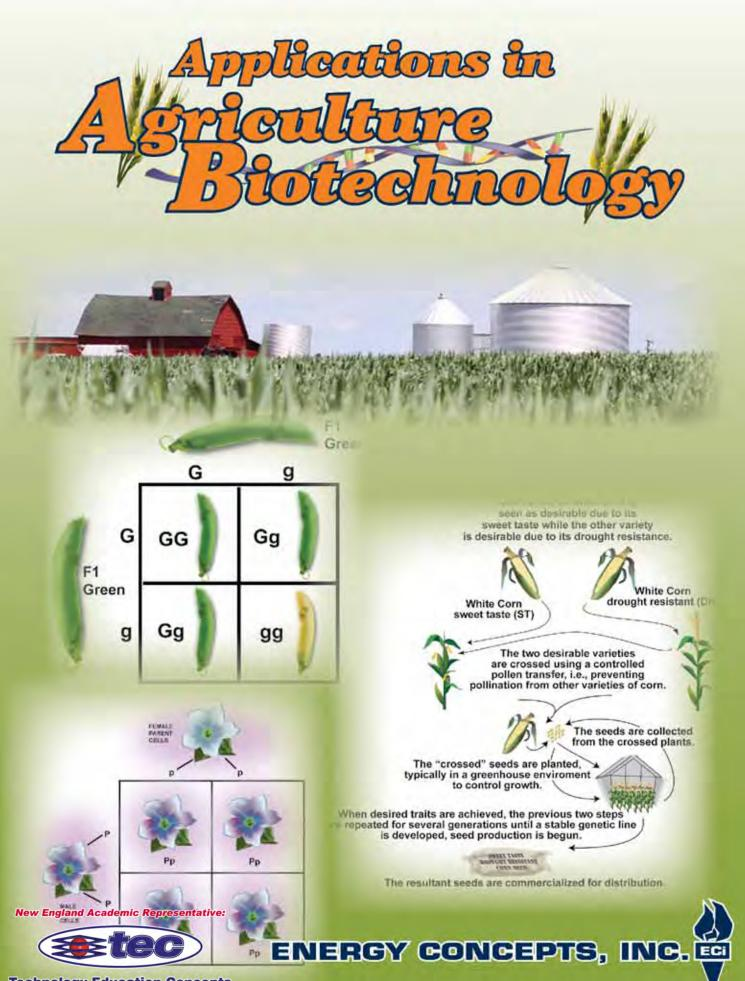


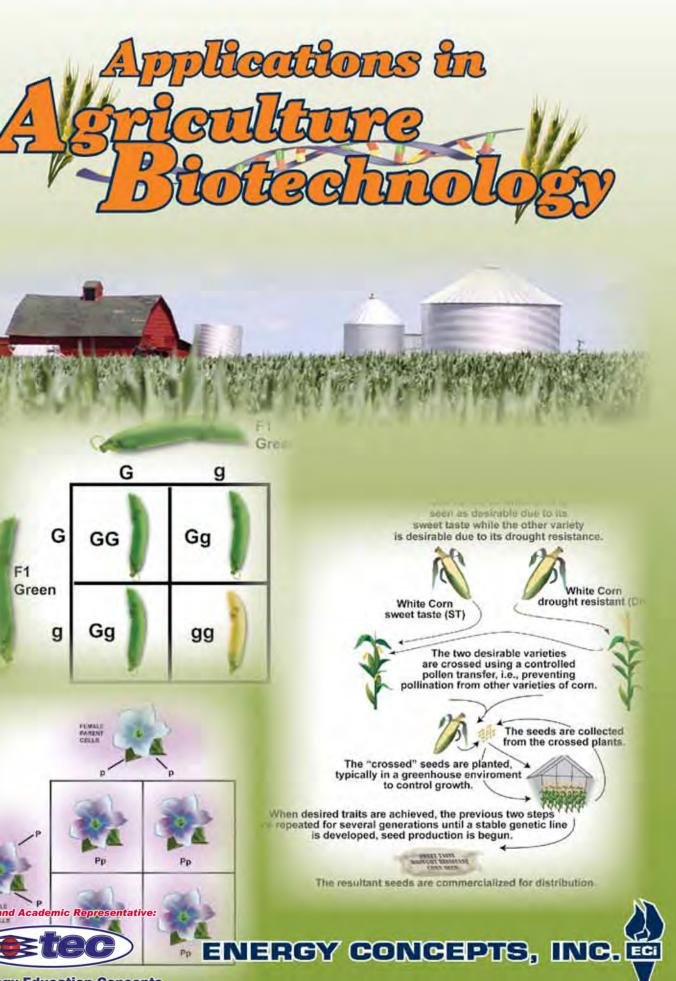
ENERGY CONCEPTS, INC.

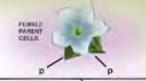


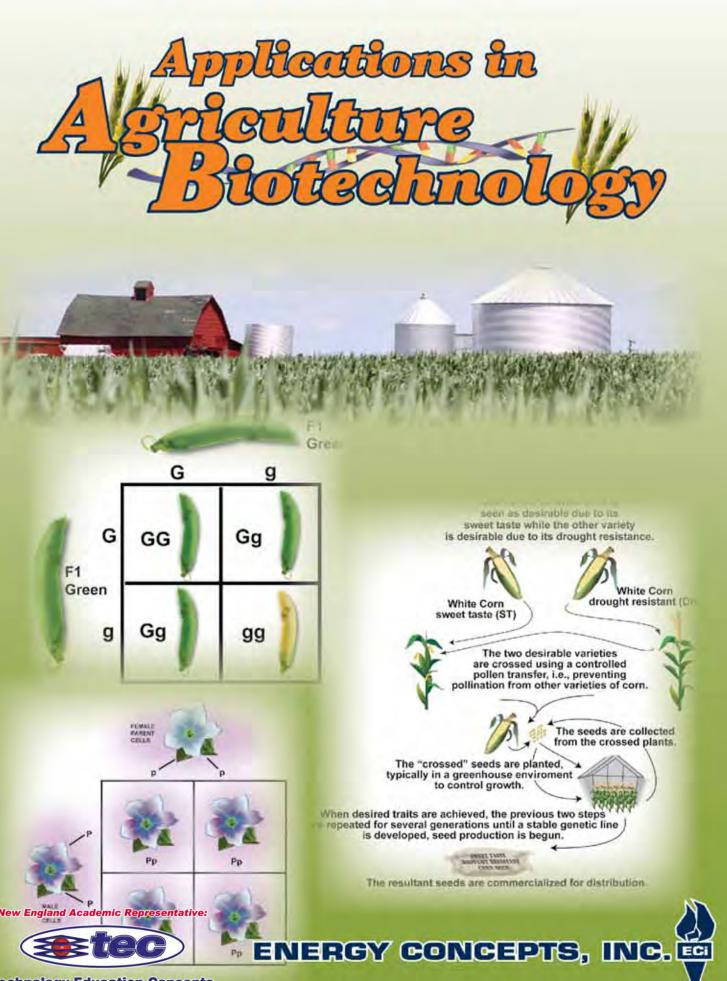
ECi











Technology Education Concepts 1-800-338-2238 | www.TECedu.com | info@TECedu.com

More From ECI:

Material Science Technology

An innovative and motivating laboratory course including these units: Solids, Metals, Ceramics, Polymers, and Composites.

New England Academic Representative:



Technology Education Concepts 1-800-338-2238 | www.TECedu.com | info@TECedu.com





Applications in Ag-Biotechnology?

Biotechnology is widley used to improve crop and food production.

ECI's Applications In Ag-biotechnology Course is a contextual learning course that is designed to form the second part of a course ideally suited for both science and technology applications. The Student Textbook and Student Laboratory Manual are directly correlated. The laboratory portion combines questioning, observing, creating, experimenting and scientific inquiry to learn about the science and engineering applications that are used in biotechnology. Students will perform experiments that actually show how biotechnology is used in different fields throughout the industry.

> Students will perform experiments demonstrating how biotechnology is used in different areas including: plant growth, medicine, food biotechnology, environmental science, immunology, bioengineering, nanotechnology They will also evaluate bioethics and social concerns related to Ag-biotechnology. Lastly, they will have an opportunity to examine all the aspects of the biotechnology industry.

Applications in Biotechnology

Chapter 1	Examining the Role of Plant Biotech- nology
Chapter 2	Examining Biotechnology's Role In Veternary Medicine
Chapter 3	Food Science and Biotechnology
Chapter 4	Applying Biotechnology to the Environment
Chapter 5	Understanding Bioengineering and Nanotechnology
Chapter 6	Immunology
Chapter 7	Examining Ag-Bioethics
Chapter 8	Examining All Aspects of Industry

Text Book

The text book is written to provide a broad overview of the concepts that are applicable to biotechnology as well as to describe many of the different types of applications of biotechnology in industry. The text is clearly written and professionally illustrated.



Aq-Bioethics

With the advent of genetic engineering of food and animal products, there are many social issues and concerns to be addressed. Students will learn about these issues and develop opinions on their application of these technologies.

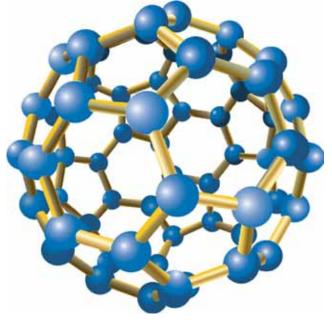


Laboratory Manual

ECI's Laboratory Manual is designed to help the student develop a thorough understanding of the subject matter. Clearly written and professionally illustrated, the manual provides the most specific laboratory setup and easy-to-use procedures available.

Breeding to provide disease resistance is very important. Students will perform breeding studies and learn how to apply to prevent disease.







Instructor's Resource Guide

A comprehensive Instructor's Guide is included to provide coordination and efficient equipment utilization. It contains scheduling guides, helpful hints and tips, and demonstrations. The Instructor's Guide includes sample data, expected results, and

answers for easy comparison to each student's results.

Student Journal

A clear, easy to follow format for students' interpretations and answers is available. The flexible design allows for expansion with additional journal notes when needed. The layout of the journal encourages greater comprehension on the students' part and allows for a permanent record for future reference.

